## "I have a Dream" Mobile

## YOU WILL NEED:

- 1 Paper Plate
- Scissors
- Tape
- String
- Pencil, Crayons, Paint and/or markers




## STEPS:

- 1- Think about African & Caribbean figured who inspire you. Look online for images of them and some of their famous quotes
- 2- You can then print or draw your own version of their images and colour in and decorate make sure the images/drawings are not too large and you can choose different sizes to make it a little more fun
- 3- Use the cloud template below, cut and decorate, and write in some of the inspiring quotes, or some of your own aspirations and dreams we love the quote by Marcus Garvey "With confidence, you have won even before you have started" and of course the speech by Dr King "I Have a Dream"
- 4- Use a paper clip or scissors to punch a hole on top of tour decorated images
- 5- Decorate your paper plate, using crayons, paint or markers and let it dry
- 6- Cut a spiral shape into the plate (see image below) you should end up with a snake shape!
- 7- Use a paper clip or scissors to punch a hole on one end of the plate and then series of holes throughout. You will be using these holes to hang your images and quotes
- 8- Use the string to connect the clouds and your decorated images to the holes in your paper plate
- 9- After all the photos and quotes are attached, adjust the length of the strings so that all photos and quotes hang in place and
- 10-Hang your paper plate and be inspired if things feel a bit hard 😊





















**Caution:** Adult supervision will be required when using scissors. Small parts can be a choking hazard. Do not leave children unattended during project.